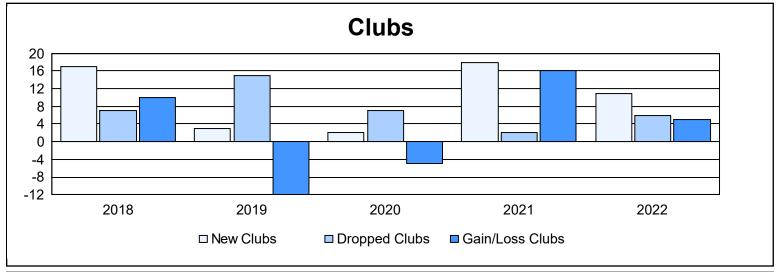
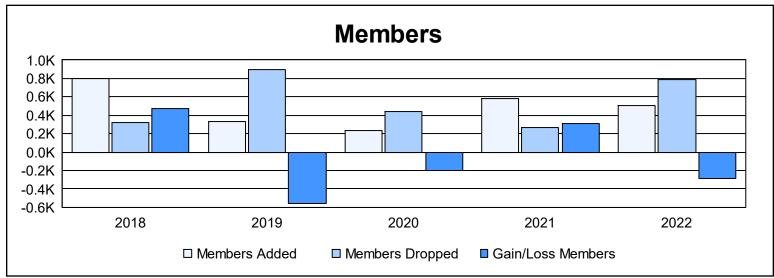
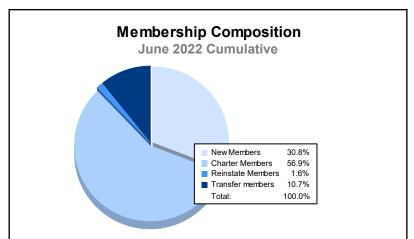
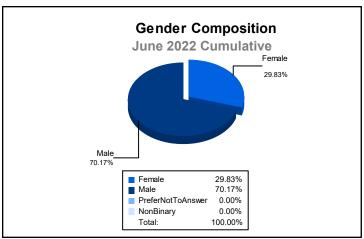
District 305 S As of June 2022 Cumulative

Year	New Clubs	Dropped Clubs	Gain/ Loss Clubs	New Members	Charter Members	Reinstate Members	Transfer Members	Total Member Added	Total Members Dropped	Gain/ Loss Members
2017-2018	17	7	10	369	357	54	19	799	324	475
2018-2019	3	15	-12	120	93	116	4	333	891	-558
2019-2020	2	7	-5	106	75	41	14	236	436	-200
2020-2021	18	2	16	171	379	13	15	578	272	306
2021-2022	11	6	5	155	286	8	54	503	785	-282
Average	10	7	3	184	238	46	21	490	542	-52









MBR0065 Page 2 of 2 9/12/2022 2:36:11PM